


EP-1295 Sealing Instructions




Close Handles Completely!



Make sure that small overhanging side of the seal should match up with the smaller (upper) side of the sealer.



Your seal should not look like the above image where the large overhanging side of the seal is matched up to the smaller (upper) side of the sealer!



Your final seal should be flat and completely sealed as the image above shows!